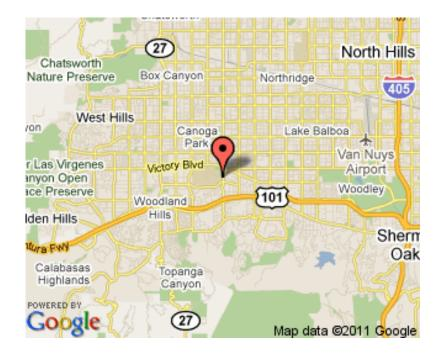


Los Angeles Pierce College

Content

- Introduction
- Enrollment Trends
- Demographic Characteristics
- Transfers
- Financial Aid
- Math Sequence

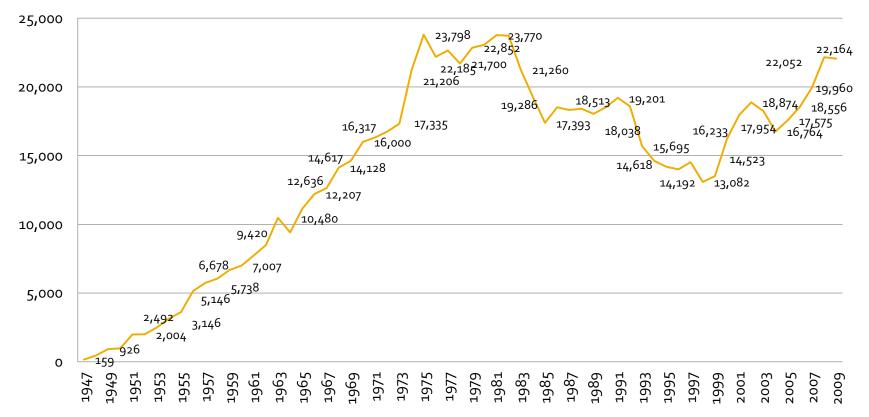
Introduction



- Los Angeles Pierce College is a two-year community college that serves more than 20,000 students in Woodland Hills, a community within the San Fernando Valley region of the city of Los Angeles.
- Website: www.piercecollege.edu

Enrollment Trends

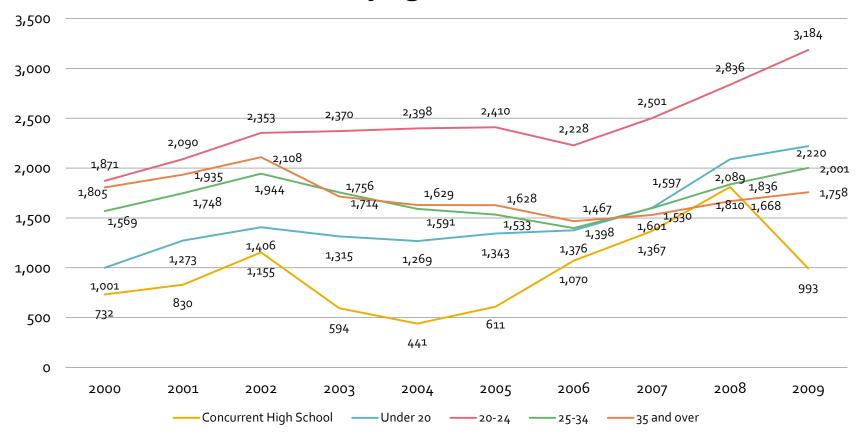
Enrolled: Fall 1947 - 2009



- Increase in enrollment from 1947 through 1975
- Decrease in enrollment from 1983 through 1999
- Steady increase in enrollment from 1999 to present

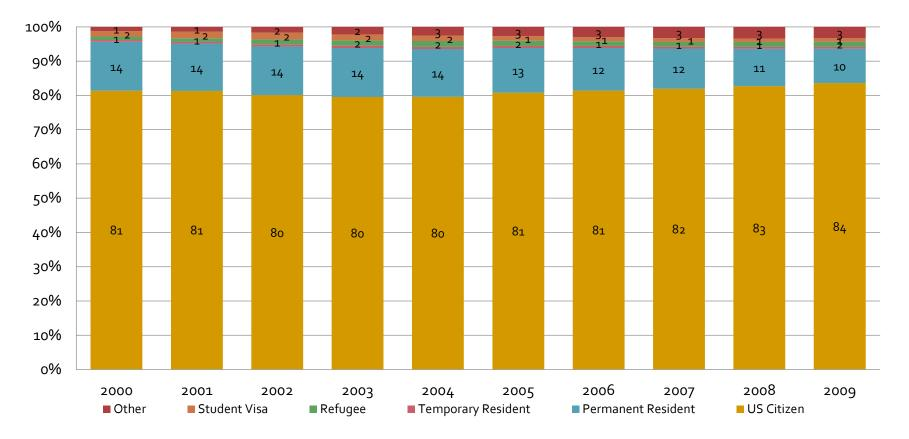
Enrollment Trends

Enrolled by Age: Fall 2000 - 2009



Majority of the students enrolled are of the ages 20-24

% Enrolled by Citizenship: Fall 2000 - 2009

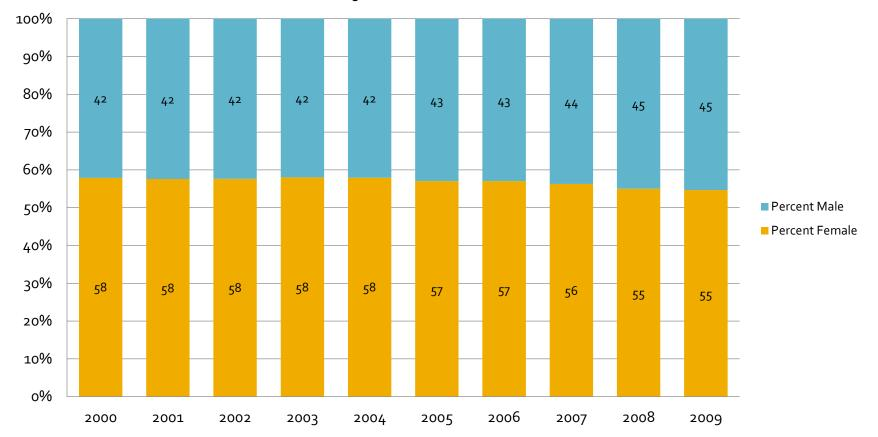


- Stable enrollment trends by citizenship
- Majority of students are U.S. citizens



% Enrolled by Ethnicity: Fall 2000 - 2009

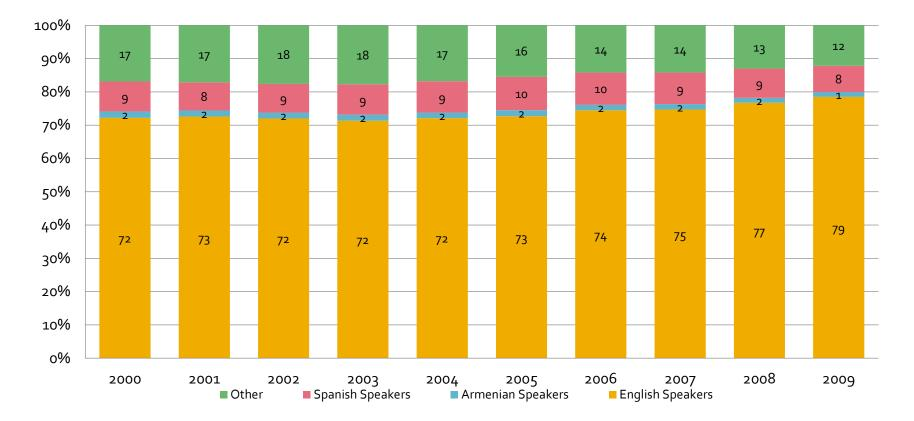
- Majority of students are white and Hispanic
- Asians are the third biggest population



% Enrolled by Gender: Fall 2000 - 2009

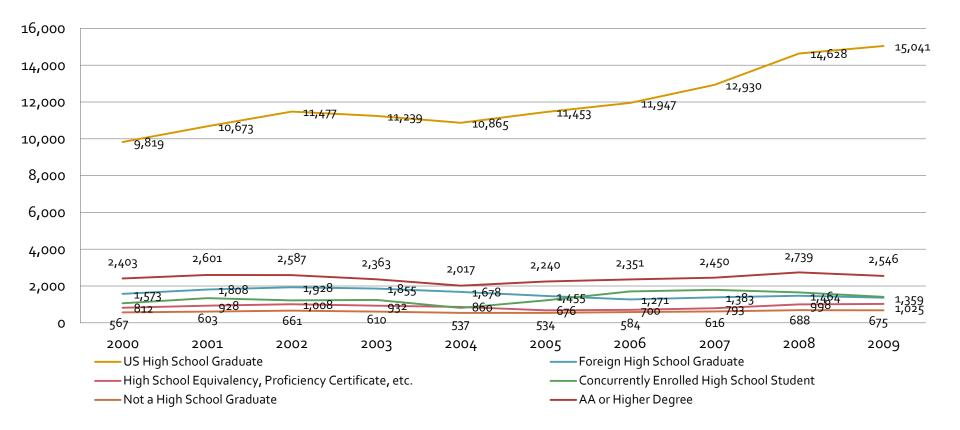
Steady enrollment of ~55% females and ~45% males

% Enrolled by Home Language: Fall 2000 - 2009



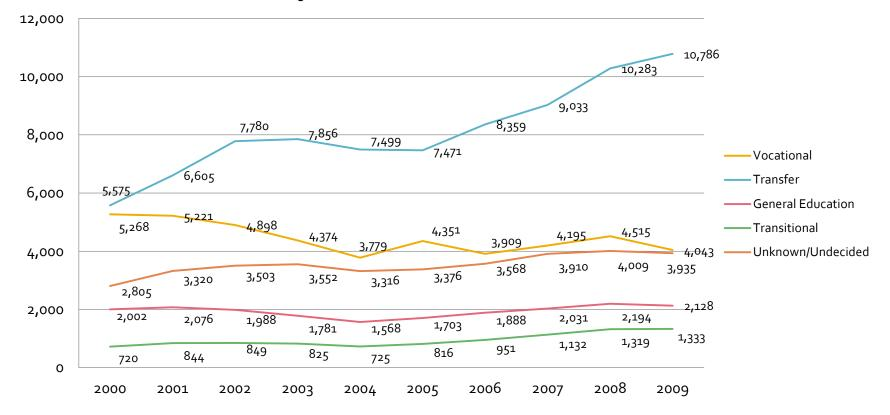
Majority of the students are English speakers

Enrolled by Educational Attainment: Fall 2000 - 2009



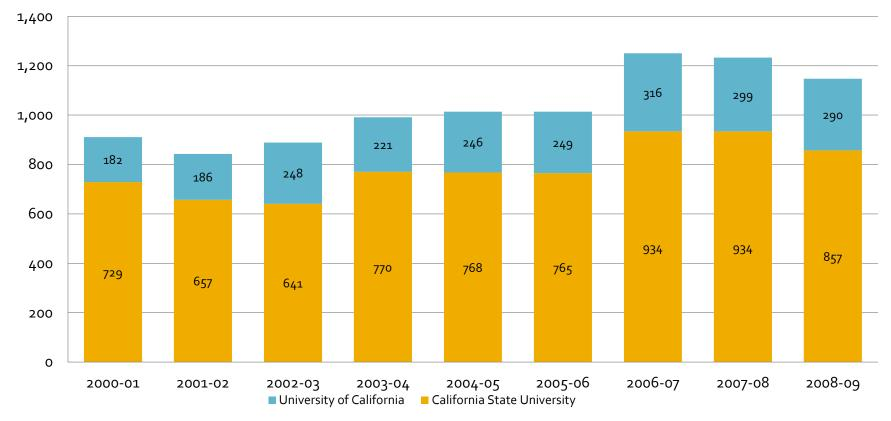
Majority of students enrolled are U.S. high school graduates

Enrolled by Educational Goal: Fall 2000 - 2009



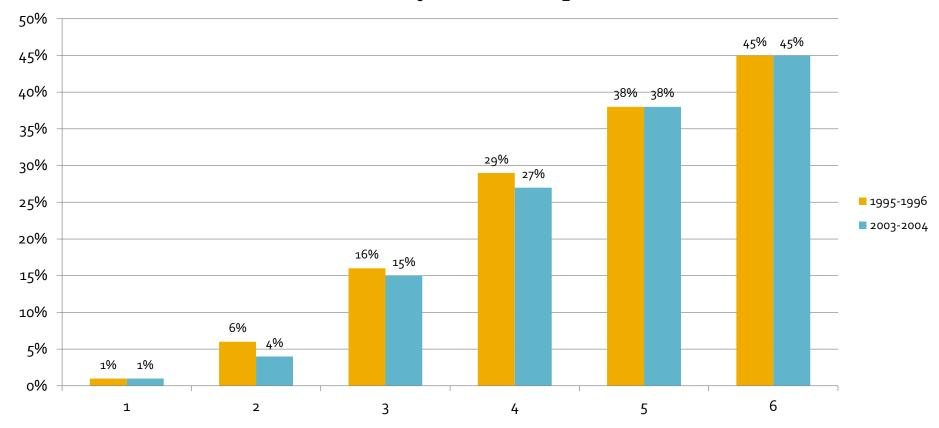
Majority of students aim to transfer

of Transfer Students to a UC or CSU: 2000 - 2009



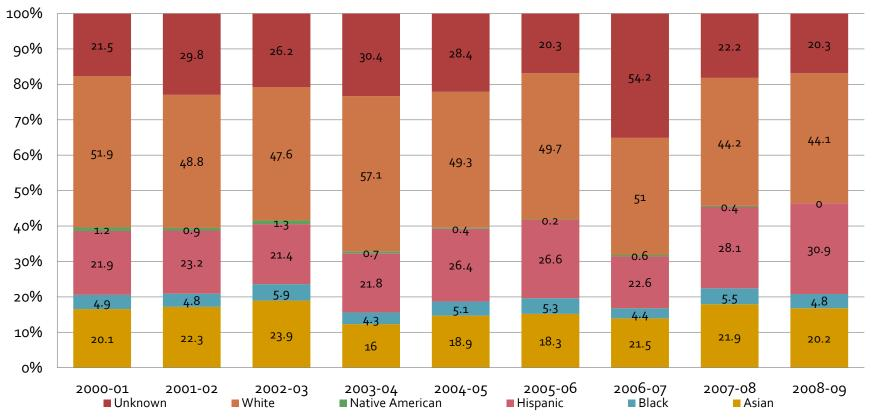
Steady trends
Majority of students transfer to a CSU

Transfer Velocity Cohort Report (6 Years)



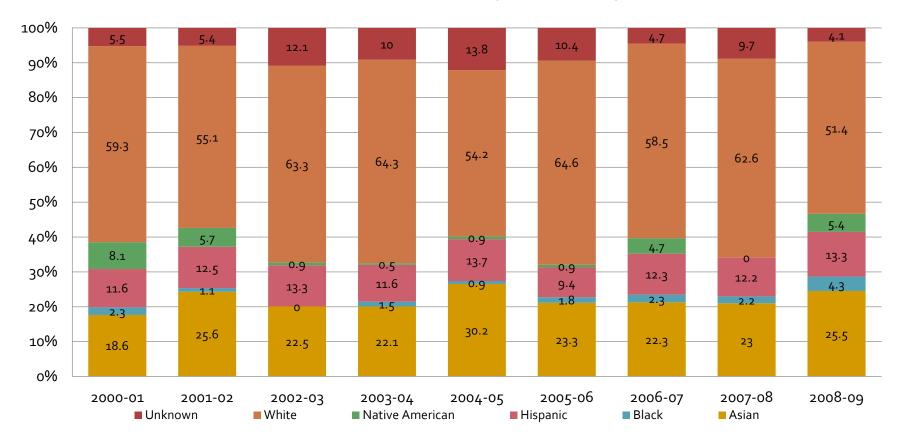
 Approximately 45% of students who wanted to transfer successfully transferred

% of Transfer Students to CSU by Ethnicity: 2000 - 2009



Majority of students who transfer to a CSU are white
Steady trends

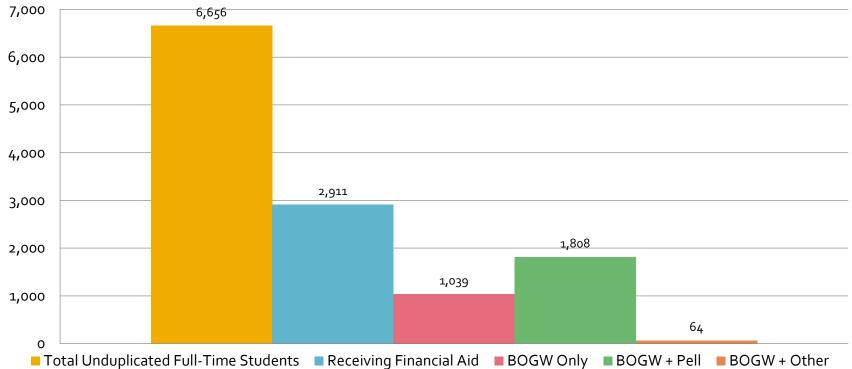
% of Transfer Students to UC by Ethnicity: 2000 - 2009



Majority of transfers to a UC are white
Steady trends

Financial Aid

of Full-Time Students Receiving Financial Aid 2007-2008 Academic Year



Approximately 43% of students receive some form of financial aid

Math Sequence

MATH COURSE SEQUENCE — GETTING STARTED Initial placement in the sequence depends on COMPASS placement test scores. Pre-College Level Sequence: MATH 042 (Fractions, Decimals and Percents) ↓ MATH 051 (Arithmetic) ↓ MATH 054 (Prealgebra) [Optional; See a faculty advisor] ↓ MATH 060 (Intro to Algebra)

MATH 095 (Intermediate Algebra with Modeling) or MATH 098 (Intermediate Algebra)

College Level Quantitative Skills (QS) Math Course Options

Course	Prerequisite
MATH& 107: Contemporary Mathematics	MATH 095 or MATH 098
MATH 114: Applied Algebra, Geometry, Trig	MATH 098
(only available at military sites)	
MATH& 141: Precalculus I	MATH 098
MATH 147: Finite Mathematics	MATH 098
MATH& 131: Math for Elem Educ I	MATH 095 or MATH 098
MATH& 146: Intro to Statistics	MATH 095 or MATH 098